The Counselling tool



Contents

- 1.Treatment process
- 2. Assessment and counselling
- 3. Trial
- 4. Surgical procedure
- 5. Healing period
- 6. Fitting of sound processor
- 7. Advice for good communication
- 8. After Care and Support Pages



Process overview

1.
Assessment and advice





4. Healing process

5. Fitting of sound processor





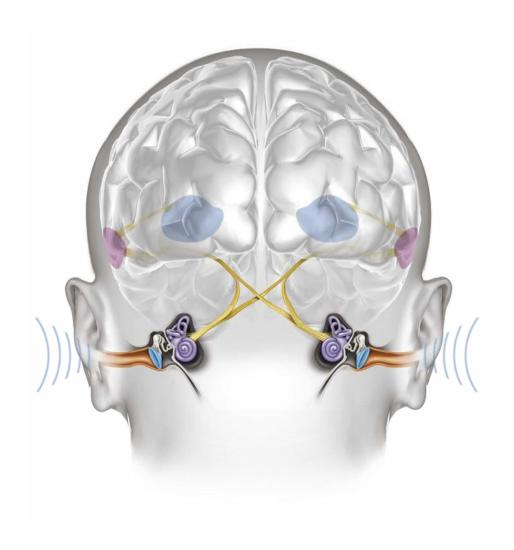








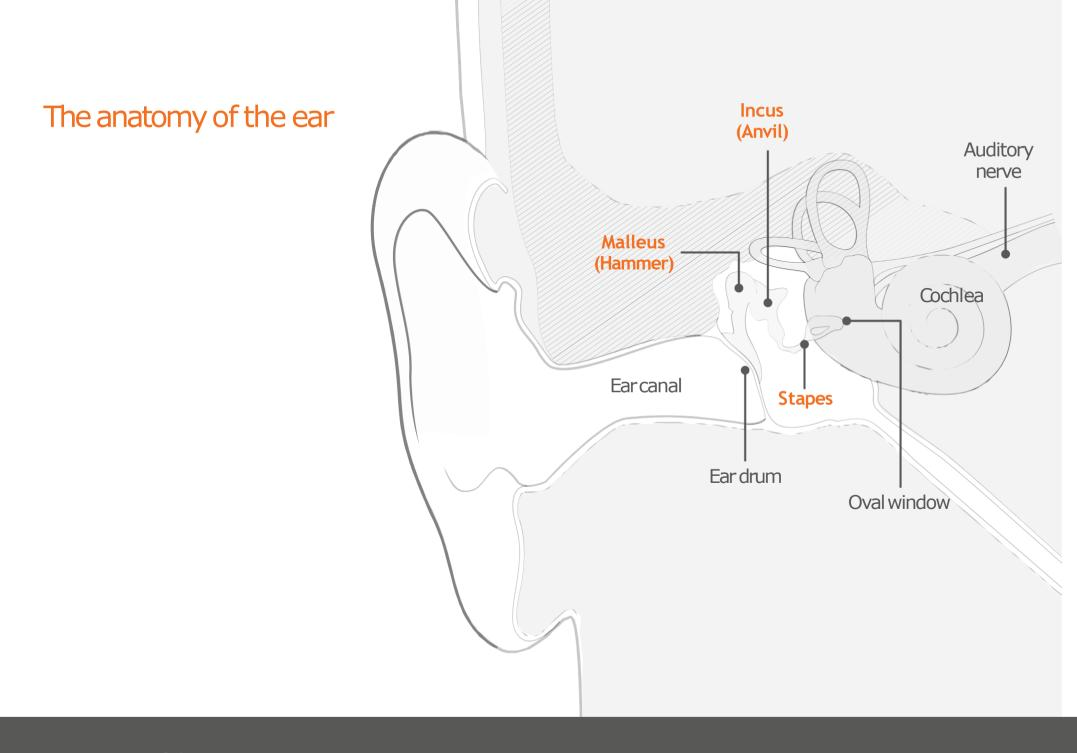
The brain's importance for hearing



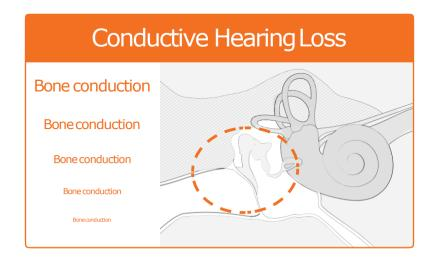
The importance of early stimuli of the brain

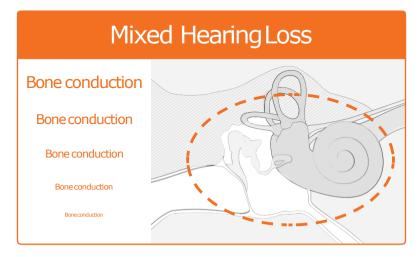


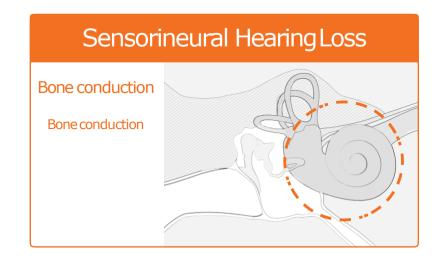
Based on illustration by Ludvig Landau, leg psychologist, Karolinska university hospital, Sweden.

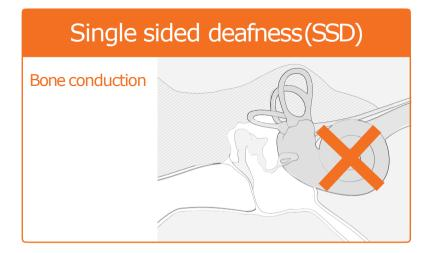


Types of Hearing Loss

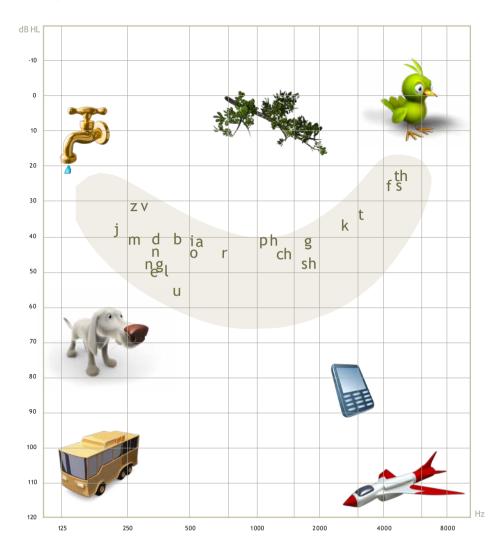









Audiogram and "The Speech Banana"



Living with Hearing Loss




Based on illustration by Ludvig Landau, leg psychologist, Karolinska university hospital, Sweden.

The importance of hearing in everyday life

A hearing loss makes you tired – your energy is not enough for a whole day

Without hearing solution











With hearing solution











The importance of hearing in everyday life

A hearing loss makes you tired – your energy is not enough for a whole day

Without hearing solution











With hearing solution



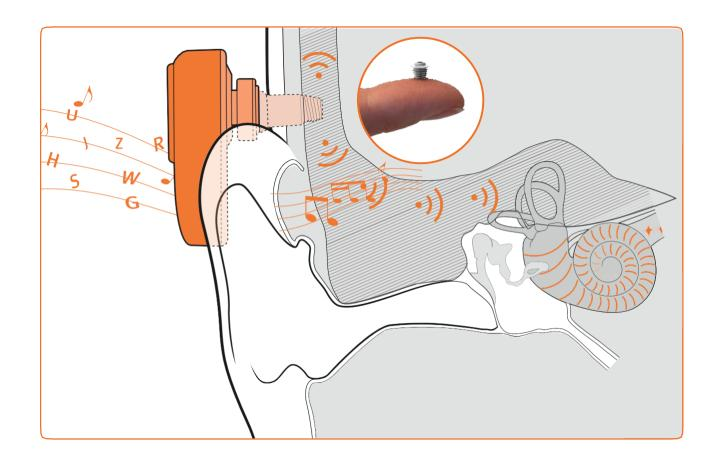








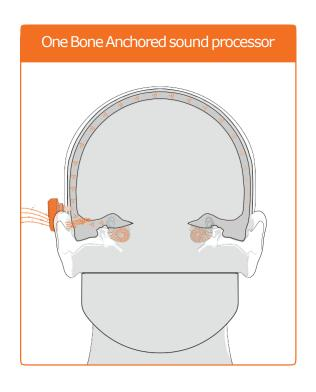
Overview – A Bone Anchored Hearing System

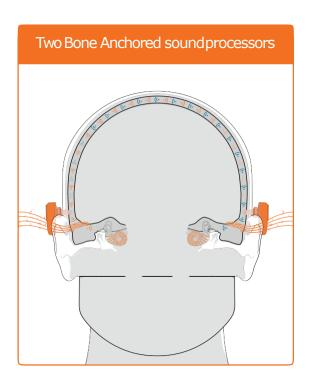


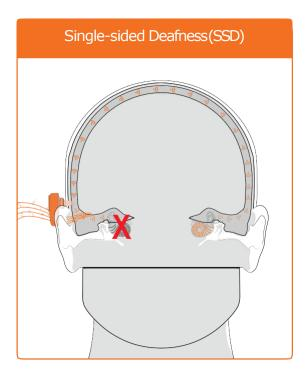




Overview – A Bone Anchored Hearing System



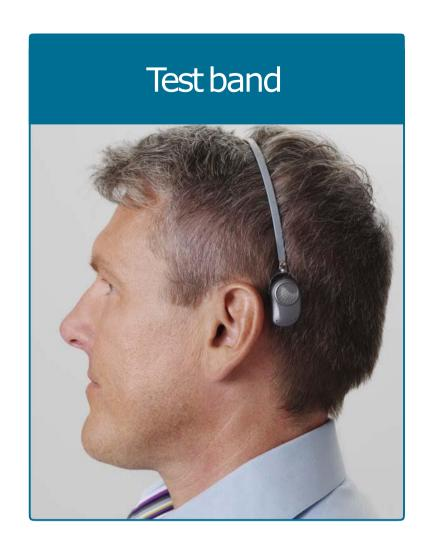






Soft band and Test band

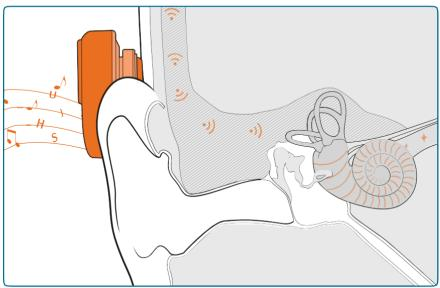





Sound Transmission

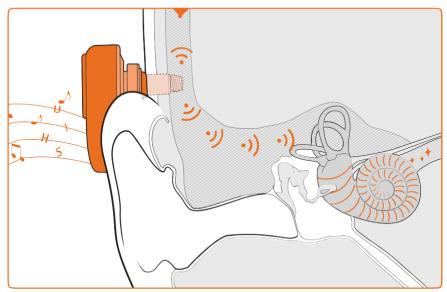
Trial – Skin Transmission



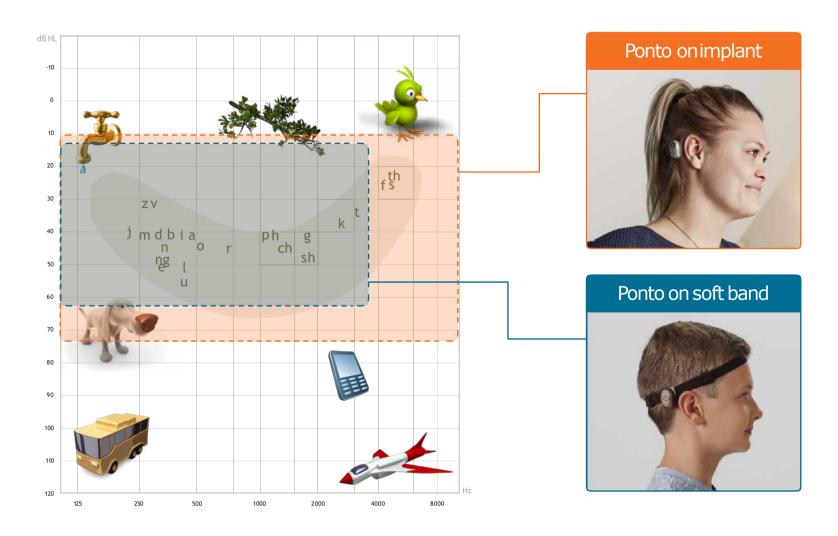


Implanted – Direct Sound Transmission





Soft band compared to implant



Test in different, dynamic sound environments



Conversation with background noise



Outdoors



Conversation in quiet setting



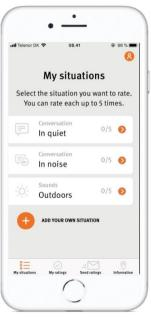
Music



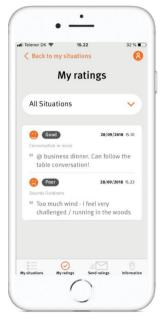


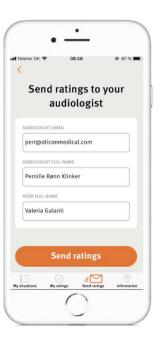
The Ponto Care App – Trial Side





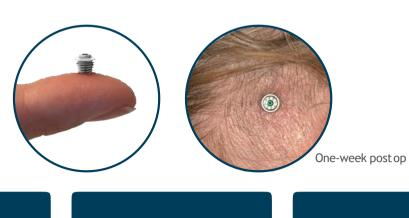








The Surgery



Safe and predictable

30-60 Minutes

The procedure cannot damagethe hearing!

Reversible


Children General anaesthesia

Can go home the sameday

Adults Local anaesthesia


Can go home the sameday

Surgical methods









Post surgery

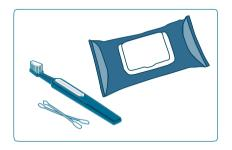
(Any stitches are removed after Bandage around the head for Avoid washing your hair the first Fitting ofhearing device one week) 1–2 days few days! Surgery Fitting



Fitting the sound processor – this is what it looks like



Cleaning and maintenance











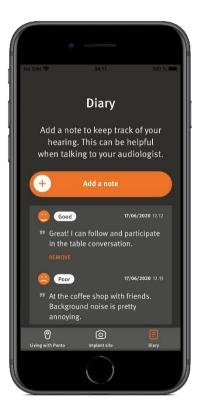


The Ponto Care App – After Care













Advice for good communication







Advice for good communication








Advice for good communication











"I no longer have to make sure that the person speaking to me is on my 'good side', because now, I don't have a 'bad side'!"

Kevin, single-sided deafness



"With the sound processor, I ask a lot more questions in class, because now I can hear the teachers."

James, Conductive hearing loss (and bilateral microtia)

"One of the really great things is that you can experience the sound before having theactual operation."

Jamina, single-sided deafness



Davin's mother:
"When Davin first got his
Pontos, he immediately
noticed the sounds of the
tyres on the road when
driving home".

Davin, bilateral microtia and atresia



Original version developed by Oticon Medical Sweden in collaboration with counselling group (leg. audilogists)

Åsa Green - Hörselvården - Central Hospital Karlstad

Emma Berner - Audionommottagningen - Jönköping Hospital

Helena Norell - Hörselhabilitering - Rosenlund Hospital

Elin Bergius - Hörselverksamheten, Vänersborg Hospital

 $\label{lem:charlotte} \mbox{ Ann-Charlotte Persson - H\"{o}rselverksamheten, Sahlgrenska University Hospital}$

Lise-Lotte Modin - Hörselverksamheten, Sahlgrenska University Hospital

Carina Rickeberg - Hörselverksamheten, Borås Hospital

Cecilia Canerén - Product Specialist, Oticon Medical

Jan Ericsson - Marketing Project Manager, Oticon Medical

